

Read Together 20 Minutes Every Day™


ABC Tracing & Coloring Book

Play With a Purpose[™]

Create with your child their very own alphabet book. Play With a Purpose by tracing the letters with your index finger. As a bonus, color each letter with crayons or markers for a storybook ending!

Materials:

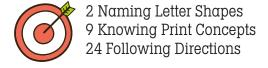
- 8 ½ x 11 paper
- Crayons or markers
- Hole punch
- One piece of string or twine, approximately
 12 inches long




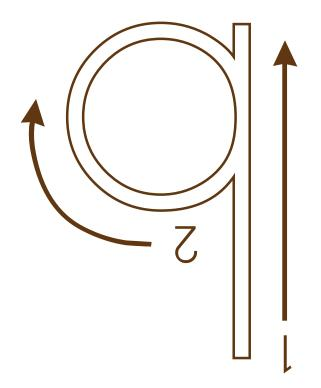
INSTRUCTIONS FOR CAREGIVER AND CHILD:

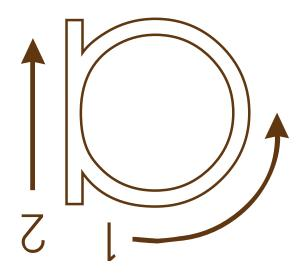
- 1. Print the pages of the alphabet book, one-sided.
- 2. Fold the paper in half, top to bottom.
- 3. Next fold the paper in half, left to right to create a mini booklet.
- 4. Then punch two holes in the left side of each mini booklet.
- 5. Put the pages on top of one another and line up the holes. Make sure the letters are in the correct order.
- 6. Run the string through the holes and tie in a bow.
- 7. Use the arrows in the letters to guide your child to trace each letter with their finger.
- 8. Then have your child color the front cover, back cover, and interior pages of their alphabet book.

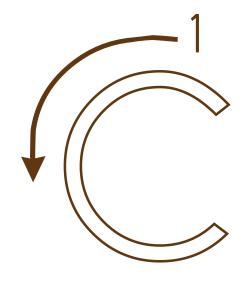
Making crafts and doing activities is always fun! But remember, **Playing With a Purpose** is being actively engaged in your child's play. These activities are intended to enjoy together at the same time you ensure your child's safety and offer help as needed.











S NAME

ABC Tracing & Coloring Book



